### **SPECIFICATIONS**

### I-Purge<sup>®</sup> Standard Inflatable Systems (Sold as a Complete System)

	DIME	NSIONS	STANDARD HARNESS LENGTH		
ITEM NO.	ENGLISH	METRIC	ENGLISH	METRIC	DESCRIPTION
ABLD 2*	2"	51 mm	11"	279 mm	2" I-Purge Double Purge Bag System with High Heat Harness
ABLD 3*	3"	76 mm	11"	279 mm	3" I-Purge Double Purge Bag System with High Heat Harness
ABLD 4	4"	102 mm	11"	279 mm	4" I-Purge Double Purge Bag System with High Heat Harness
ABLD 5	5"	127 mm	11"	279 mm	5" I-Purge Double Purge Bag System with High Heat Harness
ABLD 6	6"	152 mm	11"	279 mm	6" I-Purge Double Purge Bag System with High Heat Harness
ABLD 8	8"	203 mm	11"	279 mm	8" I-Purge Double Purge Bag System with High Heat Harness
ABLD 10	10"	254 mm	12"	305 mm	10" I-Purge Double Purge Bag System with High Heat Harness
ABLD 12	12"	305 mm	12"	305 mm	12" I-Purge Double Purge Bag System with High Heat Harness
ABLD 14	14"	356 mm	16"	406 mm	14" I-Purge Double Purge Bag System with High Heat Harness
ABLD 16	16"	406 mm	16"	406 mm	16" I-Purge Double Purge Bag System with High Heat Harness
ABLD 18	18"	457 mm	16"	406 mm	18" I-Purge Double Purge Bag System with High Heat Harness
ABLD 20	20"	508 mm	18"	457 mm	20" I-Purge Double Purge Bag System with High Heat Harness
ABLD 22	22"	559 mm	18"	457 mm	22" I-Purge Double Purge Bag System with High Heat Harness
ABLD 24	24"	610 mm	18"	457 mm	24" I-Purge Double Purge Bag System with High Heat Harness
ABLD 26	26"	660 mm	20"	509 mm	26" I-Purge Double Purge Bag System with High Heat Harness
ABLD 28	28"	711 mm	20"	509 mm	28" I-Purge Double Purge Bag System with High Heat Harness
ABLD 30	30"	762 mm	20"	509 mm	30" I-Purge Double Purge Bag System with High Heat Harness
ABLD 32	32"	813 mm	20"	509 mm	32" I-Purge Double Purge Bag System with High Heat Harness
ABLD 34	34"	864 mm	20"	509 mm	34" I-Purge Double Purge Bag System with High Heat Harness
ABLD 36	36"	914 mm	20"	509 mm	36" I-Purge Double Purge Bag System with High Heat Harness
ABLD 38	38"	965 mm	36"	914 mm	38" I-Purge Double Purge Bag System with High Heat Harness
ABLD 40	40"	1016 mm	36"	914 mm	40" I-Purge Double Purge Bag System with High Heat Harness
ABLD 42	42"	1066 mm	36"	914 mm	42" I-Purge Double Purge Bag System with High Heat Harness
ABLD 44	44"	1117 mm	36"	914 mm	44" I-Purge Double Purge Bag System with High Heat Harness
ABLD 46	46"	1168 mm	42"	1067 mm	46" I-Purge Double Purge Bag System with High Heat Harness
ABLD 48	48"	1219 mm	42"	1067 mm	48" I-Purge Double Purge Bag System with High Heat Harness

### I-Purge Isolator®

ITEM NO.		ENSIONS	DESCRIPTION	
	ENGLISH	METRIC		
ISO 2	2"	51 mm	2" I-Purge Isolator One-Sided Plug with 10' Hose and Valve	
ISO 3	3"	76 mm	3" I-Purge Isolator One-Sided Plug with 10' Hose and Valve	
ISO 4	4"	102 mm	4" I-Purge Isolator One-Sided Plug with 10' Hose and Valve	
ISO 5	5"	127 mm	5" I-Purge Isolator One-Sided Plug with 10' Hose and Valve	
ISO 6	6"	152 mm	6" I-Purge Isolator One-Sided Plug with 10' Hose and Valve	
ISO 8	8"	203 mm	8" I-Purge Isolator One-Sided Plug with 10' Hose and Valve	
ISO 10	10"	254 mm	10" I-Purge Isolator One-Sided Plug with 10' Hose and Valve	
ISO 12	12"	305 mm	12" I-Purge Isolator One-Sided Plug with 10' Hose and Valve	
ISO 14	14"	356 mm	14" I-Purge Isolator One-Sided Plug with 10' Hose and Valve	
ISO 16	16"	406 mm	16" I-Purge Isolator One-Sided Plug with 10' Hose and Valve	
ISO 18	18"	457 mm	18" I-Purge Isolator One-Sided Plug with 10' Hose and Valve	
ISO 20	20"	508 mm	20" I-Purge Isolator One-Sided Plug with 10' Hose and Valve	
ISO 22	22"	559 mm	22" I-Purge Isolator One-Sided Plug with 10' Hose and Valve	
ISO 24	24"	610 mm	24" I-Purge Isolator One-Sided Plug with 10' Hose and Valve	
ISO 26	26"	660 mm	26" I-Purge Isolator One-Sided Plug with 10' Hose and Valve	
ISO 28	28"	711 mm	28" I-Purge Isolator One-Sided Plug with 10' Hose and Valve	
ISO 30	30"	765 mm	30" I-Purge Isolator One-Sided Plug with 10' Hose and Valve	
ISO 32	32"	813 mm	32" I-Purge Isolator One-Sided Plug with 10' Hose and Valve	
ISO 34	34"	863 mm	34" I-Purge Isolator One-Sided Plug with 10' Hose and Valve	
ISO 36	36"	914 mm	36" I-Purge Isolator One-Sided Plug with 10' Hose and Valve	
ISO 38	38"	965 mm	38" I-Purge Isolator One-Sided Plug with 10' Hose and Valve	
ISO 40	40"	1016 mm	40" I-Purge Isolator One-Sided Plug with 10' Hose and Valve	
ISO 42	42"	1066 mm	42" I-Purge Isolator One-Sided Plug with 10' Hose and Valve	
ISO 44	44"	1117 mm	44" I-Purge Isolator One-Sided Plug with 10' Hose and Valve	
ISO 46	46"	1168 mm	46" I-Purge Isolator One-Sided Plug with 10' Hose and Valve	
ISO 48	48"	1219 mm	48" I-Purge Isolator One-Sided Plug with 10' Hose and Valve	

### Accessory Components Optional Harness Lengths

ITEM NO.	DIMEN	SIONS	DESCRIPTION	
TIEWINO.	ENGLISH	METRIC	DESCRIPTION	
ABLD-ELH-24	24"	610 mm	24" (2') Extended Length High Heat Harness	
ABLD-ELH-36	36"	914 mm	36" (3') Extended Length High Heat Harness	
ABLD-ELH-48	48"	1219 mm	48" (4') Extended Length High Heat Harness	
ABLD-ELH-72	72"	1828 mm	72" (6') Extended Length High Heat Harness	
ABLD-ELH-CUSTOM	Any Size	Any Size	Custom Lengths Available Upon Request	
ABLD-CNADP	NA	NA	1/4" Female MPT to 1/4" Female BSPP Conversion	

For additional product information, quotations and ordering, please contact: Distributed By:

**Aquasol Corporation** 



P.O. Box 16765, Doha, Qatar . Tell: +974-44687312 Fax: +974-44687282 Mob:+974-55513722



## MODULAR INFLATABLE BLADDER SYSTEM

**US & FOREIGN PATENTS PENDING** CE APPROVED

48" I-Purge Isolator One-Sided Plug with 10' Hose

Modular Components (ABLD-Size-MOD A and ABLD-Size-MOD B) Sold Separately









## THE MOST VERSATILE & **ADAPTABLE SOLUTION** FOR PIPE PURGING



I-Purge

AQUASOLWELDING.COM

MOD-B CE

### **EXTENDED HARNESS**

MADE IN THE USA

To Accommodate Heat Zones



### **I-PURGE® REDUCER**

For Unique Pipe Combinations



## **I-PURGE ISOLATOR®**

One Sided Purge Plug

aquasolwelding.com

# **I-Purge**<sup>®</sup>

### MODULAR INFLATABLE BLADDER SYSTEM



### **Quick Connect Interchangeable Fittings**

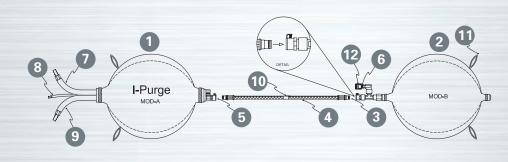
- State-of-the-Art Technology
- Snap-In Place In Seconds
- Corrosion Resistant



### Inflatable Bladders Modules A & B

- Spark Resistant Durable Exterior Cover
- Heavy-Duty Interior Inflatable Bag
- Combine Sizes to Create a Unique Configuration

## I-PURGE® MODULAR SYSTEM







## I-Purge<sup>®</sup> Features:

- Long Term, Reusable Solution

- Strong Pull Loops for Insertion and Removal · Carrying Bag for Protection and Storage
  - Manufactured in the USA from the Highest Quality Materials
- Accommodates a wide range of applications, including:
- » pipe system servicing, cleaning, inspection and sealing
- Industries:
- » Oil and Petrochemical
- » Water, Gas and Drainage
- » Construction

THE PATENT-PENDING TECHNOLOGY OF THE I-PURGE® MODULAR **SYSTEM** ENABLES YOU TO ACCOMPLISH A NUMBER OF DIFFERENT PURGE REQUIREMENTS WITH ONE INTERCHANGEABLE SOLUTION



### **Patent-Pending Inert Gas Diffuser\***

Disperses Inert Gas in all **Reducing Turbulence** 

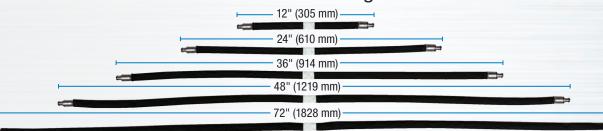
\*Diffuser not available on 2" and 3" Models



### Tri-Flow Inner Tubing System (Blue, Black & Exhaust Hoses)

- Improves Efficiency of Gas Flow In & Out of Purge Area
- Separate Connections for: Inflation of Bladders, Flooding of Weld Zone with Inert Gas, Exhaust (Connects to Oxygen Monitor for O2 Analysis)
- Expedites Purging Process
- Optimum Seal Strength Achieved

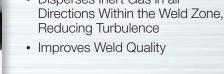
## HIGH HEAT RESISTANT HARNESS: Available Lengths



- Internal Hose and Protective External Fiberglass Sleeve Capable of Withstanding Temperatures up to 1200°F (650°C)
- Extended Length Harnesses Available to Accommodate Pre-heating and High Heat Applications
- Flexible Bridge Harness Easily Navigates Through Pipes, Including Elbows & Tees Over 90°
- Kink Resistant Hose Assures Continuous Gas Supply
- Complete With Luminescent Indicator for Accurate Alignment at Root Gap

### **Proprietary Relief Valve** Technology

- Preset Relief Valve Allows for Precise Flow Rates
- Decreases The Risk Of Over-Inflation
- Low Profile Relief Valve Available on 2" and 3" Models









### I-Purge<sup>®</sup> Modular System **Components:**

### Equipped with the Most Advanced, Interchangeable Components

- 1. Module A
- 2. Module B
- 3. Quick Connection to Module B
- 4. Stainless Steel Bridge Harness
- 5. Quick Connection to Module A
- 6. Relief Valve
- 7. Direct Purge (Black) Hose
- 8. Exhaust Monitor Connection
- 9. Inflation & Purge (Blue) Hose
- 10. Luminescent Indicator
- 11. Pull Loops
- 12. Gas Diffuser

- Unique Modular Design for a Customized Solution
- · Easy Change and Replacement of Components

